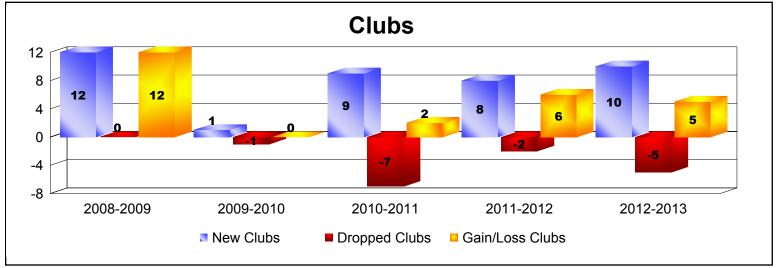
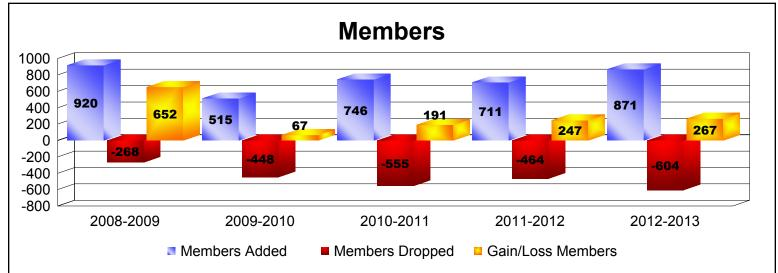
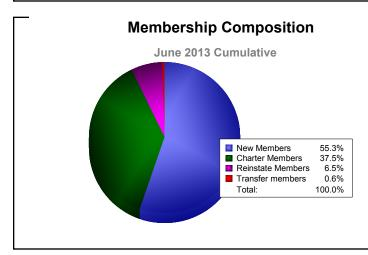
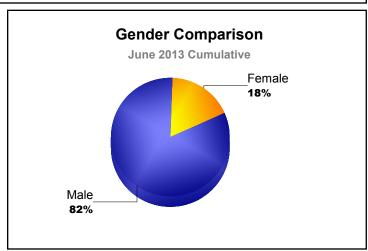
District 324B4 As of June 2013 Cumulative

Year	New Clubs	Dropped Clubs	Gain/ Loss Clubs	New Members	Charter Members	Reinstate Members	Transfer Members	Total Member Added	Total Members Dropped	Gain/ Loss Members
2008-2009	12	0	12	575	322	22	1	920	-268	652
2009-2010	1	-1	0	429	62	18	6	515	-448	67
2010-2011	9	-7	2	427	257	62	0	746	-555	191
2011-2012	8	-2	6	478	200	30	3	711	-464	247
2012-2013	10	-5	5	482	327	57	5	871	-604	267
Average	8	-3	5	478	234	38	3	753	-468	285









MBR0065 Page 1 of 1 9/12/2013 11:19:48AM